Design of Feedback Control Laws for Information Transfer in Spintronics Networks

Sophie G Schirmer*, Member, IEEE, Edmond Jonckheere[†], Fellow, IEEE, Frank C Langbein*, Member, IEEE

Abstract—Information encoded in networks of stationary, interacting spin-1/2 particles is central for many applications ranging from quantum spintronics to quantum information processing. Without control, however, information transfer through such networks is generally inefficient. High-fidelity efficient transfer of excitations is achieved solely by shaping the energy landscape via the design of feedback control laws without recourse to dynamics control. Optimal transfer is enabled by conditions on the eigenstructure of the system and signature properties for the eigenvectors. Feedback controllers that achieve perfect state transfer — superoptimal controllers — are also the most robust.

I. INTRODUCTION: SPINTRONICS DEVICES

RCODING information in spin degrees of freedom has the potential to revolutionize information technology through the development of novel devices utilizing electron spin. Information encoded in spin degrees of freedom can be transferred via spin-polarized currents. Information stored in spin states can also propagate through a network of coupled spins without charge transport, mediated directly by quantum-mechanical interactions. This is of particular interest as devices that do not rely on charge transport are not limited by heat dissipation due to resistance—potentially enabling higher component densities and greater energy efficiency [1], [2].

The realization of novel spintronic devices presents many technological challenges in device design and fabrication. Utilizing information encoded in spin degrees of freedom especially requires efficient, controlled on-chip transfer of excitations in spin networks. In quantum mechanical language, this transfer or transport of an excitation from one site to another requires to steer the system from one quantum state to another, a problem akin to the well known unit step response of linear Single Degree of Freedom (SDoF) tracking controllers—with the significant difference of the presence of a global phase factor in the tracking error. As propagation of spin-based information is fundamentally governed by quantum-mechanics and the Schrödinger equation, however, excitations in a spin network propagate, disperse and refocus in a wave-like manner. Controlling information transport in such networks is thus a highly non-classical control problem. Previous work has shown that natural transmission of information does occur, but without active control the propagation

*Supported by the Welsh Government and Higher Education Funding Council for Wales through the Sêr Cymru National Research Network in Advanced Engineering and Materials.

[†]Supported by ARO MURI.

SGS is with the College of Science (Physics), Swansea University, Swansea, SA2 8PP, UK, sqs29@swan.ac.uk.

EJ is with the Dept. of Electrical Engineering, Univ. of Southern California, Los Angeles, CA 90089, USA, jonckhee@usc.edu.

FCL is with the School of Computer Science & Informatics, Cardiff University, Cardiff, CF24 3AA, UK, LangbeinFC@cardiff.ac.uk.

of spin-based information in such networks can be slow and inefficient [3].

In this paper we consider how control can optimize transport in terms of transfer efficiency, speed and robustness. This requires an approach quite different from modern robust control, where time-domain specifications are substituted for conventional singular value Bode plots. The need for state-selective transfer makes the architecture depart from the SDoF configuration and precludes control designs that ensure *asymptotic stability* of the target state. Instead, we rely on the concept of *Anderson localization* [4], [5], which is utilized to hold the system at or around the desired target state for future use.

We explore how information transfer or localization in spin networks can be controlled simply by shaping the energy landscape of the system. We show how the latter problem can be viewed in terms of feedback control laws, and that feedback control designs that achieve the best performance w.r.t. transfer fidelity also achieve the best robustness. This is unlike the traditional limitations observed for SDoF classical control and demonstrates the advantages of two degrees-of-freedom controllers [6], [7] and the setup adopted here. The deeper message of this paper is that quantum transport presents many challenges and opportunities for control and a rich source of new problems and paradigms relating to the foundation of classical control theory.

In Section II relevant theory of quantum spin networks and control paradigms are reviewed. The control objectives, conditions for perfect state transfer and speed limits for excitation transfer are discussed in Section III, followed by eigenstructure analysis of the dynamic generators and signature properties for the eigenvectors to establish general conditions for optimality in Section IV. In Section V the sensitivity of the design to uncertainty in the dynamical generators of the system is analyzed, and the result of vanishing sensitivity for superoptimal controllers is proven. Numerical optimization and sensitivity results are presented in Section VI. We conclude with a discussion of classical vs quantum robust control in Section VII and general conclusions and directions for future work in Section VIII.

II. THEORY AND DEFINITIONS

A. Networks of Coupled Spins

Let X, Y and Z be the Pauli spin operators

$$X = \begin{pmatrix} 0 & 1 \\ 1 & 0 \end{pmatrix}, \quad Y = \begin{pmatrix} 0 & -i \\ i & 0 \end{pmatrix}, \quad Z = \begin{pmatrix} 1 & 0 \\ 0 & -1 \end{pmatrix}, \quad (1)$$

and let X_k (Y_k , Z_k) be a tensor product of N operators, all of which are the identity I, except for a single X (Y, Z) operator in the kth position. With this notation, the Hamiltonian of a

system of N spin- $\frac{1}{2}$ particles with onsite potentials D_k and two-body interactions between pairs of spins (k,ℓ) is

$$H_{\text{full}} = \sum_{k=1}^{N} D_k Z_k + \sum_{\ell \neq k} J_{k\ell} (X_k X_\ell + Y_k Y_\ell + \kappa Z_k Z_\ell),$$
 (2)

where $J_{k\ell}=J_{\ell k}$ for all k,ℓ due to the symmetry of the interaction. The constants D_k and $J_{k\ell}$ are measured in units of frequency. κ is a parameter that depends on the coupling type: isotropic Heisenberg coupling ($\kappa=1$) or XX coupling ($\kappa=0$). The coupling constants $J_{k\ell}$ are determined by the topology of the network. For a chain with nearest-neighbor coupling we have $J_{k\ell}=0$ unless $k=\ell\pm 1$ and similarly for a ring, except that $J_{N,1}=J_{1,N}\neq 0$. A chain can be thought of as a type of quantum wire and a ring as a basic routing element to distribute information encoded in the network, e.g., to chains attached to nodes of the ring. A network is *uniform* or *homogeneous* if all non-zero couplings have a fixed strength J.

Using the Dirac notation, a (pure) state $|\Psi\rangle$ of a system of N spin- $\frac{1}{2}$ particles is a linear combination of the product states of the single spin eigenstates, which are eigenstates of the Z operator denoted by $|\uparrow\rangle$, $|\downarrow\rangle$:

$$Z|\uparrow\rangle = +|\uparrow\rangle, \quad Z|\downarrow\rangle = -|\downarrow\rangle.$$
 (3)

The operator Z_k applied to a product state $|\downarrow \cdots \uparrow \cdots \downarrow \rangle$ thus returns +1 if the kth spin is $|\uparrow\rangle$, and -1 if it is $|\downarrow\rangle$. Hence, $S = \frac{1}{2} \sum_{k=1}^{N} (I + Z_k)$ effectively counts the number of spins that are in the excited state $|\uparrow\rangle$. The Hamiltonian (2) commutes with the total excitation operator, $[H_{\text{full}}, S] = 0$. As commuting operators are simultaneously diagonalizable, it can easily be shown that the Hilbert space of the system decomposes into excitation subspaces [8] that are invariant under the dynamics. If we assume that only a single excitation (or bit of information) propagates through the network at any given time, then the Hamiltonian can be reduced to the single excitation subspace Hamiltonian

$$H_{\text{single}} = \sum_{k=1}^{N} (D_k + \kappa J_k) |k\rangle\langle k| + \sum_{\ell > k} J_{k\ell}(|k\rangle\langle \ell| + |\ell\rangle\langle k|), \quad (4)$$

where the J_k form the diagonal for the single excitation subspace of $\sum_{k \neq l} J_{k\ell} Z_k Z_\ell$, which can be absorbed into the D_k . $|k\rangle$ can be thought of as a column vector with zero entries except for a 1 in the kth position, $\langle \ell |$ can be thought of as a row vector with zero entries except for a 1 in the ℓ th position and $|k\rangle\langle\ell|$ can be thought of as a matrix that is zero except for a 1 in the $(k\ell)$ position. $|k\rangle$ denotes a single excitation state with the excitation localized at the kth spin.

The Hamiltonian H of the system determines the time evolution of pure states $|\Psi_0\rangle$ via $|\Psi(t)\rangle = U(t)|\Psi_0\rangle$, where U(t) is a one-parameter group of unitary operators governed by the Schrödinger equation

$$i\hbar \frac{d}{dt}U(t) = HU(t), \quad U(0) = I,$$
 (5)

where I is the identity operator and \hbar is the reduced Planck constant. By choosing time in units of J^{-1} and energy in units of $J \times 1.05457173 \times 10^{-34} \text{J} \cdot \text{s}$, we get $\hbar = J = 1$ and can drop \hbar in the following.

B. Actuators for Spin Networks & Control Paradigms

Formally, an actuator for a quantum system is a device that interacts with the system, thereby altering its Hamiltonian—replacing H_S by $H_S + H_C$. H_S is the original system Hamiltonian, describing the intrinsic dynamics of the network, such as Eq. (4) for the single excitation subspace. H_C is a perturbation to the system Hamiltonian induced by the actuators, which can be constant or time-dependent. In the usual dynamic control framework for quantum systems, H_C consists of one or more fixed interaction Hamiltonians H_m with interaction strengths $u_m(t)$ that can be dynamically varied

$$H_C = \sum_{m=1}^{M} u_m(t) H_m.$$
 (6)

This results in a bilinear control problem for the controls $u_m(t)$ as controls. A considerable amount of work on quantum control has focused on this paradigm of time-dependent bilinear control [26], [28]. This has proven to be a powerful tool and has been applied to controlling spin networks by dynamically varying all or some of the couplings $J_{k\ell}$ or potentials D_k [9].

Usually finding suitable controls $u_m(t)$ is regarded as an open-loop control problem, but it can also be formulated in terms of finding a *Feedback Control Law* (FCL),

$$\mathbf{u_m}(t) = \mathbf{u_m}(U(t)). \tag{7}$$

It is worth noting the differences between a FCL as defined above and Measurement-based Feedback Control (MFC) or Coherent Feedback Control (CFC) for quantum systems. FCLs such as Eq.(7) are sometimes referred to as modelbased feedback as the feedback is dependent on the evolution operator U(t) of the system, which cannot be measured directly. Moreover, any measurement to obtain information about the evolution or current state of the system has a backaction that disturbs the system and thus acts as a coactuator. In MFC, the state of the system is therefore usually replaced by an estimated state, which represents our state of knowledge about the system. It is obtained by state estimation based on continuous weak measurements. Incorporation of the measurement backaction and the probabilistic nature of quantum measurements further leads to stochastic differential equations and non-unitary evolution. CFC is another paradigm for quantum feedback based on coherent interaction between system and controller. This implicitly assumes that both, the system to be controlled and the controller, are quantum systems. See [10], [25], [27] for good introductions to quantum control from a control engineering perspective.

All of these control paradigms play important roles in quantum control and are necessary to solve different problems [11]. MFC, for instance, is an important tool for deterministic state reduction and initial state preparation [12]. CFC can be used to stabilize quantum networks against noise and external perturbations [13]. Dynamic open-loop control has found many applications from the preparation of quantum states of special interest, such as entangled states, and implementation of quantum gates for quantum information processing, to the control of spin dynamics in nuclear magnetic resonance (NMR), electron spin resonance (ESR), magnetic resonance

imaging (MRI), and electronic, vibrational and rotational states of atoms and molecules [14]. All of these paradigms, however, also have limitations and drawbacks. Dynamic control, for example, requires the ability to temporally modulate interactions, often at significant speed and time resolution. Besides, for networks with a high degree of symmetry such as rings with uniform coupling, controllability is often limited by dynamic symmetries, which imposes restrictions on what can be achieved, especially with local actuators [8].

Here we focus on the paradigm of finding constant interaction strengths as an alternative to dynamic control. Specifically, we wish to design simple FCL's, $\mathbf{u}(U(t)) = -iH_CU(t)$ with H_C being time-invariant, giving rise to a linear control system

$$\frac{d}{dt}U(t) = (-iH_S)U(t) + I\mathbf{u}(U(t)),\tag{8}$$

where I is the identity matrix. Note that H_S and U(t) are complex operators but we could trivially transform the system into a real system. Dynamic control problems have been formulated in terms of model-based feedback and techniques such as Lyapunov control have been successfully applied to these problems, e.g., [15], [16]. Our aim, in contrast, is to find constant FCLs for certain tasks, while at the same time restricting the Hamiltonian to have a simple form.

Restricting the control of a bilinear system such as (8) to be time-invariant reduces the design to a linear one—but an unconventional linear control design [29].

III. DESIGN OF OPTIMAL FEEDBACK CONTROL LAWS FOR EXCITATION TRANSPORT

A. Control Objectives

Our main control objective is to transfer an initial state $|\text{in}\rangle = |m\rangle$, corresponding to the initial excitation of the system on spin m, to a desired target state $|\text{out}\rangle = |n\rangle$, corresponding to the excitation on spin n, for any given pair (m,n) of initial and target spins. Mathematically, we formulate the problem of arbitrary state transfer (not limited to single excitation states) as finding an *input-output map* given by a unitary operator U(T) that maximizes the (squared) *fidelity* or *probability of successful transfer* from $|\text{in}\rangle$ to $|\text{out}\rangle$ in an amount of time T:

$$p(|\text{out}\rangle \leftarrow |\text{in}\rangle, T) = |\langle \text{out}|U(T)|\text{in}\rangle|^2 \le 1.$$
 (9)

In practice, readout of information is generally not instantaneous but takes place over a finite time window. In this case it is more advantageous to maximize the *average transfer fidelity* for a given readout time window $2\delta T$,

$$\bar{p}(|\text{out}\rangle \leftarrow |\text{in}\rangle, T; \delta T) = \frac{1}{2\delta T} \int_{T-\delta T}^{T+\delta T} |\langle \text{out}|U(t)|\text{in}\rangle|^2 dt.$$
 (10)

Setting $|\text{out}\rangle = |\text{in}\rangle$ and choosing a large readout time window $2\delta T$ we can suppress transport from time 0 to T and *localize* or *freeze excitations* at a particular node for later use by maximizing $\bar{p}(|\text{in}\rangle \leftarrow |\text{in}\rangle, \frac{1}{2}T, \frac{1}{2}T)$.

Unitarity of U(T) ensures selectivity of the transfer as $||U(T)(|\text{in}\rangle - |\text{in}'\rangle)|| = |||\text{in}\rangle - |\text{in}'\rangle||$, i.e., if U(T) maps the input state to the target state then no other state can be mapped to the target state. The flipside of this selectivity requirement is that we cannot hope to engineer a process that renders the

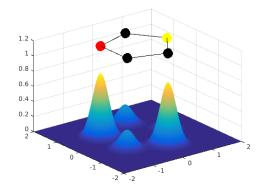


Fig. 1. Spin ring with energy landscape created by localized potentials.

target state asymptotically stable but can only expect Lyapunov stability or Anderson localization [4], [5].

We are interested in control of information transfer by *shaping* the potential *energy landscape* of the system (see Fig. 1). This means we wish to find an FCL $\mathbf{u}(U(t)) = -i\widehat{D}U(t)$ with $\widehat{D} = \mathrm{diag}(\mathbf{D})$ and $\mathbf{D} = (D_1, \ldots, D_N)$ that maximizes the probability of information transfer given by Eq. (9) or (10). For a network with fixed topology defined by the couplings $J_{k\ell}$, this corresponds to applying local potentials D_k that are constant in time, resulting in a constant Hamiltonian $H_{\mathbf{D}} = H_S + \widehat{D}$ and an input-output map $U_{\mathbf{D}}(t)$ that is the solution of the Schrödinger Eq. (5) with $H = H_{\mathbf{D}}$. The objective is to find a control parameter vector \mathbf{D}^* that maximizes the instantaneous transfer fidelity

$$p_{\mathbf{D}^*}(|\mathrm{out}\rangle \leftarrow |\mathrm{in}\rangle, T) = \max_{\mathbf{D}} p_{\mathbf{D}}(|\mathrm{out}\rangle \leftarrow |\mathrm{in}\rangle, T)$$
 (11)

or the average transfer fidelity

$$\bar{p}_{\mathbf{D}^*}(|\mathrm{out}\rangle \leftarrow |\mathrm{in}\rangle, T; \delta T) = \max_{\mathbf{D}} \bar{p}(|\mathrm{out}\rangle \leftarrow |\mathrm{in}\rangle, T; \delta T)$$
 (12)

at some time T. We can fix T, require $T \le T_{\max}$ with an upper bound T_{\max} , or aim to achieve the transfer with maximum fidelity in minimum time. We also wish to consider the *sensitivity* of the transfer with regard to uncertainties in system parameters such as coupling strengths $J_{k\ell}$ and local potentials D_k as well as disturbances such as environmental noise.

For practical applications, it is often preferable to modify the objective slightly and aim to find a FCL that achieves a desired transfer in *minimum time* with a certain *margin of error*, as we do not necessarily require perfect state transfer but only that the final state be sufficiently close, up to a global phase factor, to the desired target state. Finding FCLs for information transfer in spin networks thus reduces to an optimization problem, which can be solved using standard optimization tools. However, the optimization landscape is very challenging, in particular when the goal is to find a control that achieves the highest possible fidelity in the shortest time possible, possibly subject to various other constraints.

B. Perfect State Transfer & Speed Limits

There are many open questions regarding the existence of FCLs that achieve *perfect* state transfer, in *finite* time or asymptotically, and the control resources required. *Perfect*

state transfer from state $|\text{in}\rangle$ to state $|\text{out}\rangle$ at time T requires realization of a U(T) such that $|\langle \text{out}|U(T)|\text{in}\rangle|=1$. For perfect state transfer we have $|\text{out}\rangle=e^{i\phi}U(T)|\text{in}\rangle$ with a global phase factor ϕ . Hence, if the fidelity reaches its upper bound, we need not have $|\text{out}\rangle=U(T)|\text{in}\rangle$, but only $[|\text{out}\rangle]=[U(T)|\text{in}\rangle$, where [.] denotes the equivalence class of a unit vector of \mathbb{C}^N in the complex projective space $\mathbb{CP}^{N-1}\cong S^{2N-1}/S^1$.

It is easy to see that perfect state transfer is *always* possible between *any* pair of states in time T for any T>0 if there are no constraints on the control Hamiltonian H_C , as we can simply set $H_C=-H_S+\frac{\pi}{2T}i(|n\rangle\langle m|-|m\rangle\langle n|)$. However, the existence of FCLs that achieve perfect state transfer when the actuators are constrained is not obvious. Furthermore, even if such FCLs exist, information transfer is usually subject to *speed limits*. While it is nontrivial to derive speed limits for arbitrary quantum networks, we can derive lower bounds on the transfer time in certain cases, which can be used as performance indicators for the optimization.

If the distance between initial and target spin is 1, we can reduce the network to a two-spin system with direct coupling by applying large biases to sites other than the input and output spins, yielding an effective two-spin Hamiltonian

$$H_{\mathbf{D}} = \begin{pmatrix} D_1 & 1\\ 1 & D_2 \end{pmatrix}. \tag{13}$$

This system undergoes Rabi oscillations with the Rabi frequency $\Omega = \sqrt{(D_2 - D_1)^2 + 4}$ and it can easily be shown that

$$p(|2\rangle \leftarrow |1\rangle, T) = \left(\frac{1}{2}\Omega\right)^{-2} \sin^2\left(\frac{1}{2}\Omega T\right).$$
 (14)

The maximum of 1 is achieved for $T = \frac{\pi}{2}$, if and only if $\Omega = 2$, or $D_1 = D_2$.

Similarly, if the distance between input and output spin is 2, the network can be reduced to a three-spin chain by quenching it and assuming zero-bias on the three remaining spins. In this case we can easily show that

$$p(|3\rangle \leftarrow |1\rangle, T) = \sin^4\left(\frac{1}{2}\sqrt{2}T\right).$$
 (15)

Here we have perfect state transfer for $T = \frac{\pi}{2}\sqrt{2}$.

More generally, we can derive speed limits by quenching rings to chains from the eigenstructure symmetries. If the distance between input and output spin in a ring with N spins with uniform nearest neighbor couplings is n-1 and the biases satisfy $D_{n+1-k} = D_k$, then $H_{\mathbf{D}}$ commutes with the permutation $\sigma = [n, n-1, \ldots, 1]$ with corresponding permutation matrix $P = P^{\dagger}$, i.e. $PH_{\mathbf{D}}P = H_{\mathbf{D}}$. Let $V\Lambda V^{\dagger}$ be an eigendecomposition of $H_{\mathbf{D}}$ with eigenvectors v_k and eigenvalues λ_k . Then $V\Lambda V^{\dagger} = PV\Lambda V^{\dagger}P$ or V = PV, i.e., the first and last row of V are the same, and the $tracking\ error\ ||n\rangle - e^{i\phi}U(T)|1\rangle|$ with global phase factor ϕ becomes

$$\sum_{k} |(\mathbf{v}_{k})_{1}|^{2} \left| 1 - e^{i(t\lambda_{k} - \phi)} \right|^{2} = 4 \sum_{k} |(\mathbf{v}_{k})_{1}|^{2} \sin^{2} \left(\frac{1}{2} (t\lambda_{k} - \phi) \right).$$

(see Eq. (20) derived in Section IV). This expression vanishes if $t\lambda_k - \phi$ is an integer multiple of 2π . For a chain of length three with no bias, $\lambda_1 = -\lambda_3 = \sqrt{2}$ and $\lambda_2 = 0$, and we achieve perfect state transfer for $T = 2\pi/\lambda_1 = \frac{1}{2}\sqrt{2}\pi$, setting $\phi = 0$.

IV. EIGENSTRUCTURE AND SYMMETRY

The observations about the role of symmetries and the Hamiltonian eigenstructure motivate a careful analysis of the role the latter play in the design of FCLs for information transfer in spin networks.

A. Eigenstructure

Consider the eigendecomposition of the Hamiltonian

$$H_S + H_C = H_D = \sum_{k=1}^{N_e} \lambda_k \Pi_k, \tag{16}$$

where Π_k is the projector on the kth eigenspace associated with the eigenvalue λ_k and N_e is the number of distinct eigenspaces. The eigenvalues λ_k are real as the Hamiltonian is Hermitian. Furthermore, as in our case $H_{\mathbf{D}}$ is a real symmetric matrix, the projectors Π_k are also real symmetric. The associated inputoutput map is $U_{\mathbf{D}}(T) = \sum_{k=1}^{N_e} e^{-iT\lambda_k}\Pi_k$. For the objective is to maximize the transfer fidelity at time T, we have

$$\sqrt{p_{\mathbf{D}}(|n\rangle \leftarrow |m\rangle, T)} = \left| \sum_{k=1}^{N_e} e^{-iT\lambda_k} \langle n | \Pi_k | m \rangle \right|
= \left| \sum_{k \in \mathcal{K}} e^{-i(T\lambda_k - \phi)} \langle n | \Pi_k | m \rangle \right|
\leq \sum_{k \in \mathcal{K}} \left| e^{-i(T\lambda_k - \phi)} \langle n | \Pi_k | m \rangle \right|
= \sum_{k \in \mathcal{K}} \left| \langle n | \Pi_k | m \rangle \right|,$$
(17)

where \mathcal{K} is the subset of the eigenspaces that have non-zero overlap with the input and output state, $\langle n|\Pi_k|m\rangle \neq 0$, and ϕ is a global phase factor that does not affect the norm. This means the maximum is achieved if (but not only if)

- (i) the phases of the exponentials cancel the phases of the projections $\langle n|\Pi_k|m\rangle$, up to a *global* phase factor $e^{i\phi}$ that is absorbed by the absolute value, and
- (ii) $\sum_{k \in \mathcal{K}} |\langle n|\Pi_k|m\rangle|$ is maximized simultaneously by the phase assignment.

The transfer is perfect if the upper bound $\sum_{k \in \mathcal{K}} |\langle n | \Pi_k | m \rangle| = 1$ is attained, in which case we call the controller *superoptimal*.

To prove that the preceding conditions are not only sufficient but necessary, we observe the following:

$$|||n\rangle - e^{i\phi}U_{\mathbf{D}}(T)|m\rangle||^{2} = 2 - 2\operatorname{Re}\left(\langle n|e^{i\phi}U_{\mathbf{D}}(T)|m\rangle\right)$$

$$= 2\left(1 - \sum_{k \in \mathscr{K}}\langle n|\Pi_{k}|m\rangle\cos(T\lambda_{k} - \phi)\right).$$
(18)

This yields

Theorem 1. Necessary and sufficient conditions for superoptimality are

- (i) the eigenprojections of H satisfy $\sum_{k} |\langle n|\Pi_{k}|m\rangle| = 1$;
- (ii) the eigenvalues are such that the $T\lambda_k \phi$'s are even or odd multiples of π depending on whether the $\langle n|\Pi_k|m\rangle$'s are positive or negative, resp.

Corollary 1. For any \widehat{D} -controller and any $|m\rangle \neq |n\rangle$ it is impossible for all $\langle n|\Pi_k|m\rangle$, $k\in\mathcal{K}$, to have the same sign.

Proof. As $\{\Pi_k\}$ is a resolution of identity and $|m\rangle \perp |n\rangle$,

$$\sum_{k \in \mathcal{K}} \langle n | \Pi_k | m \rangle = \langle n | \sum_{k=1}^{N_e} \Pi_k | m \rangle = \langle n | m \rangle = 0.$$
 (19)

П

In the special case of $\mathscr K$ containing two elements, e.g., $\mathscr K=\{1,2\}$, Eq. (19) yields $\langle n|\Pi_1|m\rangle=-\langle n|\Pi_2|m\rangle$ for any controller $\widehat D$ with the remaining states being dark, i.e., $\langle n|\Pi_k|m\rangle=0,\ k\not\in\mathscr K$. The resulting freedom could be used to secure the phase condition along with $|\langle n|\Pi_1|m\rangle|=|\langle n|\Pi_2|m\rangle|=\frac{1}{2}$, which yields $p_{\mathbf D}(|n\rangle\leftarrow|m\rangle,T)=1$, i.e., perfect state transfer

B. Signature Property in the Case of Distinct Eigenvalues

In the generic case when $H_{\mathbf{D}}$ has N distinct eigenvalues, we have $\Pi_k = |\mathbf{v}_k\rangle\langle\mathbf{v}_k|$, where $\{\mathbf{v}_k : k=1,\ldots,N\}$ is the (real) orthonormal frame of eigenvectors of $H_{\mathbf{D}}$. Taking $(\mathbf{v}_k)_m = \langle\mathbf{v}_k|m\rangle$ and $(v_k)_n = \langle\mathbf{v}_k|m\rangle$ to be the projections of the (real) input and output states onto the kth eigenvector of $H_{\mathbf{D}}$, the tracking error becomes

$$|||n\rangle - e^{i\phi}U_{\mathbf{D}}(T)|m\rangle||^2 = \sum_{k} |(\mathbf{v}_k)_n - e^{-i(t\lambda_k - \phi)}(\mathbf{v}_k)_m|^2. \quad (20)$$

It assumes its global minimum of 0 if and only if

$$|(\mathbf{v}_k)_n| = |(\mathbf{v}_k)_m|, s_{kn} = \operatorname{sgn}\left(e^{-i(t\lambda_k - \phi)}\right) s_{km}, \qquad \forall k = 1, \dots, N, \quad (21)$$

where $s_{kn} := \operatorname{sgn}((\mathbf{v}_k)_n)$ and $e^{-i(T\lambda_k - \phi)}$ is real at optimality. Noting $ie^{\pm i\pi/2} = \pm 1$, the previous condition is equivalent to

$$|(\mathbf{v}_k)_n| = |(\mathbf{v}_k)_m|, t\lambda_k - \phi = \frac{\pi}{2}(s_{kn} - s_{km}) \mod 2\pi,$$
 $\forall k = 1, \dots, N.$ (22)

Setting $s_k := \operatorname{sgn}((\mathbf{v}_k)_n(\mathbf{v}_k)_m) = \operatorname{sgn}(\langle n|\Pi_k|m\rangle)$, we get

$$(\mathbf{v}_k)_n = s_k(\mathbf{v}_k)_m. \tag{23}$$

Even though only the *m*th and *n*th components of the eigenvectors matter in perfect state transfer, the signature property extends to other components related by symmetry.

C. Symmetries & Full Signature Property of Eigenvectors

The key to finding good feedback control laws by optimization lies in understanding the *symmetries* of the system and using the biases to enforce or annul certain symmetries. For this we constrain the controls to ensure that the first condition, $|(\mathbf{v}_k)_n| = |(\mathbf{v}_k)_m|$ is satisfied for all $k \in \mathcal{K}$ and for all admissible controls. Let $H_{\mathbf{D}} = V\Lambda V^{\dagger}$ be an eigendecomposition of $H_{\mathbf{D}}$. If there is a unitary operator R that commutes with $H_{\mathbf{D}}$, $RH_{\mathbf{D}} = H_{\mathbf{D}}R$, then $H_{\mathbf{D}} = RH_{\mathbf{D}}R^{\dagger} = RV\Lambda V^{\dagger}R^{\dagger} = RV\Lambda(RV)^{\dagger}$ implies that if \mathbf{v}_k is a unit eigenvector with eigenvalue λ_k then so is $R\mathbf{v}_k$. If the eigenvalues λ_k of $H_{\mathbf{D}}$ are distinct, then both vectors can only differ by a phase, $R\mathbf{v}_k = e^{i\phi}\mathbf{v}_k$; in particular

$$|\langle n|\mathbf{v}_k\rangle| = |\langle n|R\mathbf{v}_k\rangle| = |\langle R^{\dagger}n|\mathbf{v}_k\rangle|, \qquad \forall k \in \mathcal{K}. \tag{24}$$

Hence, we need to find a unitary operator R that commutes with $H_{\mathbf{D}}$ and satisfies $R^{\dagger}|n\rangle = |m\rangle$.

Example 1. For a chain of length N with uniform coupling we have inversion symmetry, i.e., the system Hamiltonian H_S commutes with the permutation operator P, $H_SP = PH_S$, where $P|n\rangle = |N+1-n\rangle$ for $n=1,\ldots,N$. If the control Hamiltonian $H_C = \widehat{D}$ also commutes with P, then $|(\mathbf{v}_k)_m| = |(\mathbf{v}_k)_n|$ for all k whenever the input and output node satisfy m = N+1-n.

Example 2. For ring of N spins with uniform coupling, we have translation invariance in addition to inversion symmetry. Therefore, we can always choose biases such that $|(\mathbf{v}_k)_m| = |(\mathbf{v}_k)_n|$ for all k.

For a ring with uniform coupling we can show that Eq. (23) not only holds for the (m,n) input-output components, but also for those components related by the permutation $\sigma(m+j) = n-j$. Motivated by the cyclic symmetry of the ring requiring modulo N operations, we relabel the indices of the spins, starting at 0 rather than 1 and the indices are taken modulo N without indicating this explicitly to keep the notation simple. By convention, the labeling of the vertices is clockwise around the ring.

Theorem 2. For a ring of N spins with uniform coupling between adjacent spins only, the eigenvectors are signature symmetric as

$$(\mathbf{v}_k)_{m+\ell} = s_k(\mathbf{v}_k)_{n-\ell}, \quad m+\ell, n-\ell \in \{0, 1, \dots, N-1\}$$
 (25)

under the symmetry of the biases

$$D_{m+\ell} = D_{n-\ell}, \quad m+\ell, n-\ell \in \{0, 1, \dots, N-1\}.$$
 (26)

Furthermore, if |m-n| is even then $(\mathbf{v}_k)_{m+\ell=n-\ell}=0$.

The proof is given in Appendix A.

V. SENSITIVITY TO UNCERTAINTIES

A. General Sensitivity

We analyze the sensitivity of the (squared) fidelity or probability of successful transfer $|\langle n|U(T)|m\rangle|^2$ relative to uncertainties in the couplings $J_{k\ell}$ or other parameters. Let

$$\widetilde{H} = H_S + H_C + \sum_{\mu} \delta_{\mu} S_{\mu} \tag{27}$$

be the total Hamiltonian of the perturbed system, where H_S is the ideal system Hamiltonian, H_C is the control Hamiltonian, here assumed to be time-invariant, and the $\delta_\mu S_\mu$ for $\mu=1,2,\ldots$ are perturbations. S_μ reflects the *structure* of the perturbation and δ_μ its amplitude. For uncertainty in the coupling $J_{k\ell}$, we take $S_\mu=|k\rangle\langle\ell|+|\ell\rangle\langle k|$. The transfer operator of the perturbed system is

$$\widetilde{U}(T) = e^{-i(H_S + H_C + \sum_{\mu} \delta_{\mu} S_{\mu})T}.$$
(28)

The design sensitivity is determined by the partial derivative

$$\frac{\partial |\langle n|\widetilde{U}(T)|m\rangle|^2}{\partial \delta_{\mu}} = 2\operatorname{Re}\left(\langle n|\frac{\partial \widetilde{U}(T)}{\partial \delta_{\mu}}|m\rangle\langle m|\widetilde{U}^{\dagger}(T)|n\rangle\right). \tag{29}$$

As $H_S + H_C$ generally does not commute with the perturbation S_μ , we use the general formula to evaluate the partial derivative

$$\frac{\partial \tilde{U}(T)}{\partial \delta_{\mu}} = -i \int_{0}^{1} e^{-i\tilde{H}T(1-s)} (S_{\mu}T) e^{-i\tilde{H}Ts} ds, \qquad (30)$$

which remains valid around $\delta_{\mu} \neq 0$ (see [17], [18]). From the eigendecomposition of the perturbed Hamiltonian \widetilde{H} , $\widetilde{H} = \sum_{k=1}^{\widetilde{N}_e} \widetilde{\lambda}_k \widetilde{\Pi}_k$, where $\widetilde{\Pi}_k$ is the projector onto the eigenspace associated with the eigenvalue $\widetilde{\lambda}_k$, it is readily found that

$$\langle m|\widetilde{U}(T)^{\dagger}|n\rangle = \sum_{i} \langle m|\widetilde{\Pi}_{j}|n\rangle e^{iT\widetilde{\lambda}_{j}}.$$

Evaluation of the integral gives

$$\frac{\partial \widetilde{U}(T)}{\partial \delta_{\mu}} = -iT \sum_{k,\ell} \widetilde{\Pi}_{k} S_{\mu} \widetilde{\Pi}_{\ell} \int_{0}^{1} e^{-iT\widetilde{\lambda}_{k}(1-s)} e^{-iT\widetilde{\lambda}_{\ell}s} ds$$

$$= -iT \sum_{k,\ell} \widetilde{\Pi}_{k} S_{\mu} \widetilde{\Pi}_{\ell} \frac{e^{-iT\widetilde{\lambda}_{\ell}} - e^{-iT\widetilde{\lambda}_{k}}}{iT \left(\widetilde{\lambda}_{k} - \widetilde{\lambda}_{\ell}\right)}.$$
(31)

Inserting this into Eq. (29) gives

$$\begin{split} &\frac{\partial |\langle n|\widetilde{U}(T)|m\rangle|^{2}}{\partial \delta_{\mu}} \\ &= 2T \sum_{j,k,\ell} \langle m|\widetilde{\Pi}_{j}|n\rangle \langle n|\widetilde{\Pi}_{k}S_{\mu}\widetilde{\Pi}_{\ell}|m\rangle \\ &\times \frac{\cos\left(T\left(\widetilde{\lambda}_{k}-\widetilde{\lambda}_{j}\right)\right)-\cos\left(T\left(\widetilde{\lambda}_{\ell}-\widetilde{\lambda}_{j}\right)\right)}{T\left(\widetilde{\lambda}_{k}-\widetilde{\lambda}_{\ell}\right)} \\ &= -2T \sum_{j,k,\ell} \langle m|\widetilde{\Pi}_{j}|n\rangle \langle n|\widetilde{\Pi}_{k}S_{\mu}\widetilde{\Pi}_{\ell}|m\rangle \\ &\times \frac{\sin\left(\frac{1}{2}T\left(\widetilde{\lambda}_{k}-\widetilde{\lambda}_{\ell}\right)\right)}{\frac{1}{2}T\left(\widetilde{\lambda}_{k}-\widetilde{\lambda}_{\ell}\right)} \sin\left(\frac{1}{2}T\left(\widetilde{\lambda}_{k}+\widetilde{\lambda}_{\ell}-2\widetilde{\lambda}_{j}\right)\right), \end{split}$$
(32)

where we used $\cos(a) - \cos(b) = -2\sin(\frac{1}{2}(a-b))\sin(\frac{1}{2}(a+b))$. Finally, defining $\widetilde{\omega}_{k\ell} = \widetilde{\lambda}_k - \widetilde{\lambda}_\ell$ and $\sin(x)/x = \operatorname{sinc}(x)$, gives

$$\frac{\partial |\langle n|U(T)|m\rangle|^{2}}{\partial \delta_{\mu}} = -2T \sum_{k,\ell} \langle n|\widetilde{\Pi}_{k} S_{\mu} \widetilde{\Pi}_{\ell} |m\rangle \operatorname{sinc}\left(\frac{1}{2} T \widetilde{\omega}_{k\ell}\right) \times \sum_{j} \langle m|\widetilde{\Pi}_{j} |n\rangle \sin\left(\frac{1}{2} T (\widetilde{\omega}_{kj} + \widetilde{\omega}_{\ell j})\right).$$
(33)

B. Sensitivity at $\delta_{\mu} = 0$

Up to now, the sensitivity could have been evaluated at any δ_{μ} . From here on, we restrict the discussion to $\delta_{\mu}=0$. One of the implications of Theorem 1, saying that at superoptimality $T\lambda_k$ is a multiple of π modulo the global phase factor ϕ , is that for $k=\ell$ the argument of the sine in Eq. (33) is a multiple of π (the global phase factors in $\frac{1}{2}T(\lambda_k+\lambda_\ell-2\lambda_j)$ cancel) and thus the sine vanishes. Therefore, the sum over k,ℓ in Eq. (33) can be restricted to $k \neq \ell$. Next, observe that

$$\sin\left(\frac{1}{2}T(\lambda_k+\lambda_\ell-2\lambda_j)\right)=s_j\sin\left(\frac{1}{2}T(\lambda_k+\lambda_\ell)\right).$$

This allows us to isolate the sum over j, which takes the value 1 at superoptimality:

$$\sum_{j} s_{j} \langle m | \Pi_{j} | m \rangle = \sum_{j} |\langle m | \Pi_{j} | n \rangle| = 1.$$

Finally, observe that sinc $(\frac{1}{2}T(\lambda_k - \lambda_\ell))$ vanishes when $T(\lambda_k - \lambda_\ell)$ is a multiple of 2π . Putting everything together, the sensitivity formula becomes

$$\frac{\partial |\langle n|\widetilde{U}(T)|m\rangle|^{2}}{\partial \delta_{\mu}} = -2T \sum_{s_{k}s_{\ell}=-1} \langle n|\widetilde{\Pi}_{k}S_{\mu}\widetilde{\Pi}_{\ell}|m\rangle \operatorname{sinc}\left(\frac{1}{2}T\widetilde{\omega}_{k\ell}\right) \times \sin\left(\frac{1}{2}T(\lambda_{k}+\lambda_{\ell})\right), \tag{34}$$

where $s_k s_\ell = -1$ indicates that the sum is restricted to those k, ℓ such that $T(\lambda_k - \lambda_\ell)$ is an odd multiple of π .

C. Vanishing Sensitivity to Symmetric Perturbations at Optimality

We prove that the sensitivity of the fidelity relative to a real perturbation structured as $S_{\mu} = S_{\mu}^{\dagger}$ vanishes. This includes a perturbation of the μ - $(\mu + 1)$ coupling, in which case $S_{\mu} = |\mu\rangle\langle\mu+1|+|\mu+1\rangle\langle\mu|$, and the case where the perturbation is on the D_{μ} control bias, in which case $S_{\mu} = |\mu\rangle\langle\mu|$. The vanishing of the latter sensitivity is quite trivial; indeed, if the controller is differentiably optimal, the first order conditions require that the directional derivative of the fidelity along any control direction, in particular $|\mu\rangle\langle\mu|$, must vanish.

By a real Gram-Schmidt orthonormalization process, we write $\Pi_k = |v_k\rangle\langle v_k|$, so that Eq. (34) can be rewritten,

$$\frac{\partial |\langle n|\widetilde{U}(T)|m\rangle|^2}{\partial \delta_{\mu}} = -2T \sum_{s_k s_{\ell} = -1} \langle n|v_k\rangle \langle v_{\ell}|m\rangle \langle v_k|S_{\mu}|v_{\ell}\rangle \quad (35)$$

$$\times \operatorname{sinc}(\frac{1}{2}T(\lambda_k - \lambda_{\ell})\operatorname{sin}(\frac{1}{2}T(\lambda_k + \lambda_{\ell})).$$

Observe that $\operatorname{sinc}(\frac{1}{2}T(\lambda_k - \lambda_\ell)) \sin(\frac{1}{2}T(\lambda_k + \lambda_\ell))$ is symmetric relative to the indices k, ℓ . That is,

$$\operatorname{sinc}(\frac{1}{2}T(\lambda_k - \lambda_\ell)) \sin(\frac{1}{2}T(\lambda_k + \lambda_\ell))$$

$$= \operatorname{sinc}(\frac{1}{2}T(\lambda_\ell - \lambda_k)) \sin(\frac{1}{2}T(\lambda_\ell + \lambda_k)).$$

Likewise, $\langle v_k | S_\mu | v_\ell \rangle$ is symmetric relative to the indices k, ℓ , $\langle v_k | S_\mu | v_\ell \rangle = \langle v_\ell | S_\mu | v_k \rangle$, because S_μ is a real symmetric matrix and the eigenvectors were taken to be real.

If on the right-hand side of Eq. (35) we add the same right-hand side with interchanged indices k and ℓ , we obtain twice the partial derivative of the squared fidelity relative to δ_{μ} . Thus,

$$2\frac{\partial |\langle n|\tilde{U}(T)|m\rangle|^{2}}{\partial \delta_{\mu}} = -2T \sum_{s_{k}s_{\ell}=-1} \langle v_{k}|S_{\mu}|v_{\ell}\rangle (\langle n|v_{k}\rangle\langle v_{\ell}|m\rangle + \langle n|v_{\ell}\rangle\langle v_{k}|m\rangle)$$

$$\times \operatorname{sinc}(\frac{1}{2}T(\lambda_{k}-\lambda_{\ell})) \sin(\frac{1}{2}T(\lambda_{k}+\lambda_{\ell})).$$
(36)

Next, we use the signature property to derive the following:

$$\langle n|v_{k}\rangle\langle v_{\ell}|m\rangle + \langle n|v_{\ell}\rangle\langle v_{k}|m\rangle$$

$$= s_{k}\langle m|v_{k}\rangle\langle v_{\ell}|m\rangle + s_{\ell}\langle m|v_{\ell}\rangle\langle v_{k}|m\rangle$$

$$= s_{k}(\langle m|v_{k}\rangle\langle v_{\ell}|m\rangle + s_{\ell}s_{k}\langle m|v_{\ell}\rangle\langle v_{k}|m\rangle)$$

$$= s_{k}(\langle m|v_{k}\rangle\langle v_{\ell}|m\rangle - \langle m|v_{\ell}\rangle\langle v_{k}|m\rangle)$$

$$= 0$$

Therefore, the right-hand side of Eq. (36) vanishes and the sensitivity vanishes.

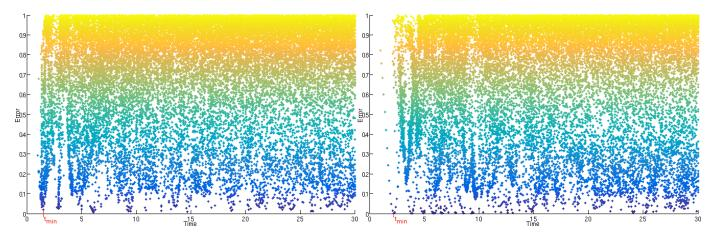


Fig. 2. Results of optimizing the information propagation from spin 1 to 2 (left) and 1 to 3 (right) for an XX-ring of 9 spins using L-BFGS optimization with exact gradients over spatial biases for fixed times T from 1 to 30 with step size 0.2. Each data point represents the infidelity $1 - p(|\text{out}\rangle \leftarrow |\text{in}\rangle, T)$ achieved for the corresponding time by a single optimization run across different initial values with 100 restarts for each time T. The optimization gets trapped often but it can still find good solutions for certain times. In particular, good solutions were found for the speed limit t_{min} for both transfers.

Theorem 3. Consider a spin ring in its single excitation subspace with biases $\mathbf{D} = (D_1, \dots, D_N)$ which differentiably maximize the fidelity. At optimality the sensitivity of the fidelity relative to any real, symmetric perturbation S_{μ} vanishes.

VI. OPTIMIZATION IN A CHALLENGING LANDSCAPE

We present numerical optimization results for instantaneous and average information transfer and localization as well as the corresponding sensitivities of the controllers versus their performance. Initial results on controlling instantaneous information flow in spin networks are available in [19], which are summarized and expanded here. The results here are computed for uniform rings of N spins with XX couplings. All results for N from 3 to 20 are available in a separate data set [20].

Solving the optimization problem in Eq. (11) directly for a fixed target time T is challenging even without constraints on the biases \mathbf{D} as the landscape is extremely complicated with many local extrema, resulting in trapping of local optimization approaches such as quasi-Newton methods. Fig. 2 shows the results of various runs for fixed times for a ring of 9 spins, with the objective being to propagate the excitation from spin 1 to spin 2 and 3, respectively. While good solutions are found for certain times, including the minimum times given by the quantum speed limits (see Section III-B), the optimization clearly gets trapped frequently, making finding good solutions very expensive.

Instead of fixing the transfer time we add the time as additional parameter to optimize over. The results in Section IV show that the structure of the eigenvalues and eigenvectors must fulfill a specific condition to be able to maximize the transfer fidelity. While there are many potential structures that fulfill the condition, we can choose a specific one to provide a guide for good initial values and a restricted domain for the search. The idea is to quench the ring of N spins into a chain from the initial spin to the target spin. Previous work showed that this can be easily achieved by applying a very strong potential in the middle between initial and target spin [3]. If we

can control the potentials of all spins then we can generalize this to quench the ring just before the initial and after the target spin, giving two options for a chain connecting the two nodes where either could provide a solution.

Furthermore, applying mirror symmetric potentials across the axis through the middle between initial and target state in the ring gives rise to an eigenstructure satisfying the optimality conditions. Consequently, we choose such symmetric potentials in combination with the approximate times where the maximum fidelity is achieved in the related chains as initial values for the optimization. This significantly improves the efficiency of finding controls for maximum information transfer in minimum time, as already observed in [19]. The symmetry constraint can be easily applied to the optimization by reducing the number of biases to be found to $\lceil N/2 \rceil$, symmetric across the symmetry axis between initial and target spin. Convergence of the optimization can be further improved by selecting constants, peaks or troughs as biases between initial and target spin on both sides of the rings randomly as initial values, and selecting initial times from the transition times required for a spin chain of length corresponding to the distance between |in \rangle and |out \rangle.

Figs. 3, 4 show the optimization results for a ring of size 7 and 11 for the transition from spin 1 to 3. We report the solution with the highest fidelity and the fastest solution with a fidelity larger than 0.999. Typically the highest fidelity solutions are found at longer times, but good solutions for short times are also achieved. However, many restarts of the optimization are required, and many runs fail with fidelities smaller than 0.9. Observe the eigenstructure symmetries for the solutions consistent with Section IV. Shortest time solutions are found, while the best solution is at a different time.

We also report results for optimizing the average transfer fidelity, Eq. (12): see Fig. 5 for a 11-=ring for the transition from spin 1 to 6 and Fig. 6 for a 13 ring from spin 1 to 3. We show the solution with the highest fidelity and the fastest solution with a fidelity larger than 0.99, lower than in the instantaneous case as the average fidelities are smaller as well.

Figs. 7 and 8 show the shortest times achieved for in-

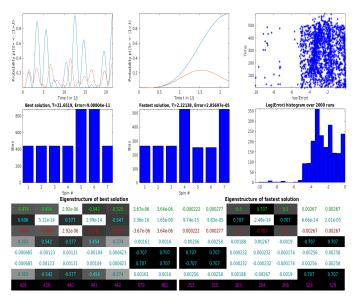


Fig. 3. Optimization results for the information transfer probability from spin 1 to 3 for an XX-ring of 7 spins over spatial biases and time. The left column shows the biases and evolution (in blue vs. the natural evolution in red) giving the best fidelity at time $T\approx 21.65$ with an error of 9.09×10^{-11} . The middle column shows the fastest solution found with a fidelity greater than 0.999 at $T\approx 2.22$. The right column shows the overall solutions found by repeated optimization, plotting time vs logarithm of the infidelity and a histogram of the logarithm of the infidelity. The bottom row shows the eigenstructure of the best and the fastest solution and their symmetries, with eigenvectors being the columns of the matrices (in cyan; green and red rows indicate $|\text{in}\rangle$ and $|\text{out}\rangle$ states resp.) and corresponding eigenvalues at the bottom (in purple).

stantaneous fidelities greater than 0.999 and average fidelities greater than 0.99 for rings of size N=3 to 20 in summary. Due to the symmetry in the connections only transitions from $|1\rangle$ to $|\lceil N \rceil/2\rangle$ are reported. For target spins $|2\rangle$ and $|3\rangle$, the fastest times are generally consistent with the speed limits in Section III-B, but the shortest times could not always be achieved. All individual results can be accessed in a separately data set [20]. The cases where no minimum time solution satisfying the minimum fidelity requirements was found further show the difficulty of finding good controllers. Improved optimization strategies will be explored in future work.

Optimizing the average information transfer fidelity per Eq. (10) can also be used to localize the excitation at a particular spin by maximizing $\bar{p}(|\text{in}\rangle\leftarrow|\text{in}\rangle,\frac{1}{2}T;\frac{1}{2}T)$ as noted in Section III-A. Numerical results for rings of size 14 and 19 are shown in Figs. 9 and 10 for a holding time of T=1,000.

Theorem 3 indicates that at superoptimality the sensitivity vanishes, which is further explored numerically here. Results for instantaneous transfer, time-window average transfer shown in Figs. 11, 12, 13 indicate a positive correlation between the sensitivity of the controllers and the infidelity. The specific sensitivity measure used here is the norm of the vector of sensitivities w.r.t. uncertainties in the $J_{k\ell}$ couplings. Among 2,000 controllers indexed in decreasing order of fidelity, where we only show those with fidelities greater than 0.1, the very best controllers nearly achieving the upper bound on the fidelity (achieving near vanishing tracking error) have nearly vanishing sensitivity; furthermore, with the deterioration of the

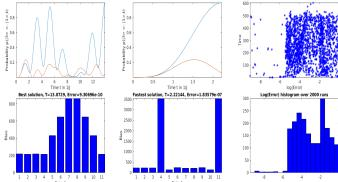


Fig. 4. Results for optimizing the information transfer probability from spin 1 to 3 for a ring of 11 spins similar to Fig. 3 (without eigenstructures).

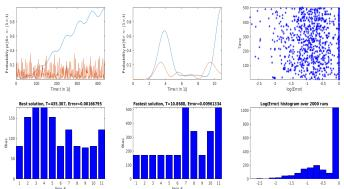


Fig. 5. Results for optimizing the average information transfer probability from spin 1 to 6 for a ring of 11 spins with $\delta T = 0.05$ similar to Fig. 3 with the only difference that the fastest solutions with a fidelity of greater than 0.99, due to the averaging, has been selected.

fidelity the sensitivity increases.

VII. CLASSICAL VERSUS QUANTUM ROBUST CONTROL

Given a loop matrix L, a classical result is that the sensitivity $S = (I + L)^{-1}$ mapping from the reference to the tracking error and the logarithmic sensitivity of the sensitivity, T = $L(I+L)^{-1}$, derived from $S^{-1}(dS) = (dL)L^{-1}T$, are in conflict since S + T = I. Horowitz [21, Chap. Six] was probably first to point out that the limitation imposed by the SISO single degree-of-freedom configuration could be overcome by means of a two-degrees-of-freedom configuration. Ever since this fundamental observation, many MIMO two-degrees-offreedom architectures have been proposed [6], [7]. The controller $-iD(|n\rangle, |m\rangle)|\Psi\rangle$ is, in a certain sense, a two-degreesof-freedom controller as it depends on both, the current state $|\Psi(t)\rangle$ and the target state $|n\rangle$, and does not explicitly depend on the tracking error. However, as already alluded to in Sec. III-B, the information transfer controller does not have a tracking error in the classical sense, but a projective tracking error.

To proceed towards classical Laplace domain control, consider the quantum mechanical projective tracking error

$$E(t) = |n\rangle 1(t) - e^{i\phi(t)} |\Psi(t)\rangle = \left(|n\rangle - e^{i\phi(t)} e^{-i(H_S + \widehat{D})t} |m\rangle\right) 1(t),$$

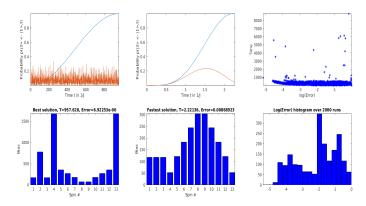


Fig. 6. Results for optimizing the average information transfer probability from spin 1 to 3 for a ring of 13 spins with $\delta T = 0.05$ similar to Fig. 3 with the only difference that the fastest solutions with a fidelity of greater than 0.99, due to the averaging, has been selected.

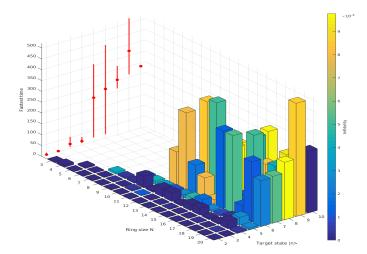


Fig. 7. Shortest times achieved for instantaneous transition fidelities greater than 0.999 for rings of size $N=3,\ldots,20$ and transitions from 1 to $k=2,\ldots,\lceil N/2\rceil$. Note that for the transitions for N=13 from $|1\rangle$ to $|8\rangle$, N=16 from $|1\rangle$ to $|9\rangle$ and N=19 from $|1\rangle$ to $|10\rangle$ no solution with fidelity greater than 0.999 were found, so no fastest results are reported. The color of the bars indicate the infidelity of the fastest solution.

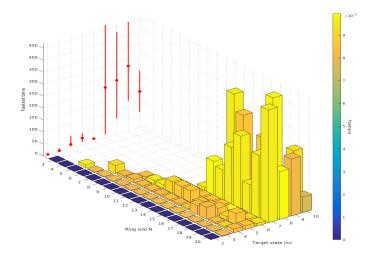


Fig. 8. Shortest times achieved for average transition fidelities greater than 0.99 for rings of size N = 3, ..., 20 and transitions from 1 to $k = 2, ..., \lceil N/2 \rceil$ for $\delta T = 0.05$. Note that for the transition for N = 19 from $|1\rangle$ to $|8\rangle$ no solution with fidelity greater than 0.99 were found, so no fastest results are reported. The color of the bars indicate the infidelity of the fastest solution.

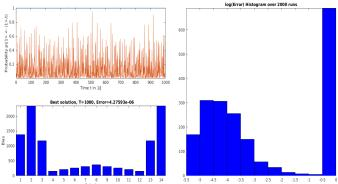


Fig. 9. Optimization results for localizing spin 1 in a 14-ring over the spatial biases. The left column shows the biases and evolution (in blue vs. the natural evolution in red) giving the best fidelity for a localization time of 1,000 with an error of 4.28×10^{-6} .

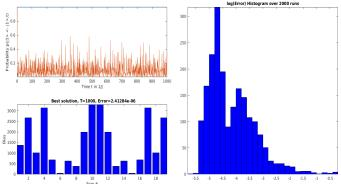


Fig. 10. Optimization results for localizing spin 1 in a 19-ring similar to Fig. 9.

where 1(t) denotes the unit step. The phase factor $e^{i\phi(t)}$ is a generalization of the phase factor of Section III-B securing

$$||E(t)||^2 = 2 - 2|\langle n|\Psi(t)\rangle|, \tag{37}$$

that is, minimization of $\|E(t)\|$ is equivalent to maximization of $|\langle n|\Psi(t)\rangle|$. It is easily seen that the phase factor to secure the above equality is $\phi(t) = - / \langle n|\Psi(t)\rangle$. This creates an unconventional (adaptive) feedback from Ψ to ϕ . Instead of minimizing $\|E(t)\|^2$ or maximizing $|\langle n|\Psi(t)\rangle|$ over (t,D) at a specific time, we could optimize in a time-average sense, opening the road to Laplace transform techniques.

The Laplace transform of the error reads

$$\mathscr{L}[E(t)](s) = \underbrace{\left(\frac{1}{s}I - \mathscr{L}\left[e^{i\phi(t)}\right] * \left(sI + i\left(H_S + \widehat{D}\right)\right)^{-1}P\right)}_{=:\mathscr{L}(s)}|n\rangle,$$

where P is a permutation matrix such that $|m\rangle = P|n\rangle$ and * denotes the Laplace domain convolution. Since $\mathscr{S}(s)$ is the mapping from the unit step reference to the error, it can be interpreted as a sensitivity matrix, but it differs significantly from the classical sensitivity matrix. In particular, selectivity implies that only the nth column of $\mathscr{S}(s)$ matters.

Since the system lacks asymptotic stability, the classical final value theorem does not hold. However, generalized

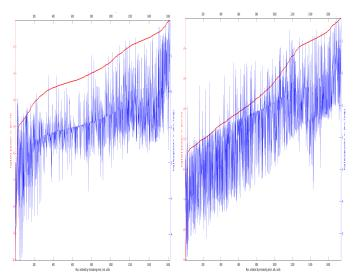


Fig. 11. Logarithm of infidelity 1-p (red) and logarithm of sensitivity (blue), ordered by increasing infidelity from left to right, of the instantaneous $1 \rightarrow 3$ controllers of a 7-ring (left) and a 11-ring (right).

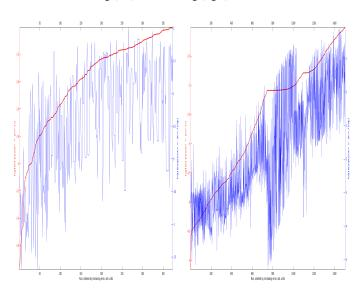


Fig. 12. Logarithm of infidelity $1-\bar{p}$ (red) and logarithm of sensitivity (blue), ordered by increasing infidelity from left to right, of the average $1\to 6$ controllers of a 11-ring (left) and $1\to 3$ controllers of an 11-ring (right).

version of the Laplace final value theorem [22], [23] allows us to compute the average error

$$\lim_{T \to \infty} \frac{1}{T} \int_{0}^{T} E(t) dt = \lim_{s \to 0} s \mathscr{S}(s) | n \rangle$$

$$= \left(I - \lim_{s \to 0} s \left(\mathscr{L} \left[e^{i\phi(t)} \right] * \left(sI + i \left(H_{S} + \widehat{D} \right) \right)^{-1} P \right) \right) | n \rangle.$$
(38)

To get a better feeling for the Laplace convolution, assume, for simplicity, that perfect state transfer is achieved, i.e, $|\langle n|\Psi(t)\rangle|=1$, in which case $e^{i\phi(t)}=\langle n|\Psi(t)\rangle^*$. Then convolution becomes

$$\mathcal{L}\left[e^{i\phi(t)}\right] * \left(sI + i\left(H_S + \widehat{D}\right)\right)^{-1} P$$

$$= \langle m|\left(sI - i\left(H_S + \widehat{D}\right)\right)^{-1}|n\rangle * \left(sI + i\left(H_S + \widehat{D}\right)\right)^{-1} P$$

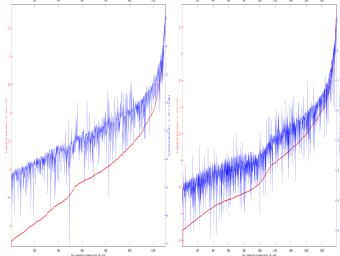


Fig. 13. Logarithm of infidelity $1-\bar{p}$ (red) and logarithm of sensitivity (blue), ordered by increasing infidelity from left to right, of the localization controllers of a 14-ring (left) and 19-ring (right).

$$= \frac{1}{2\pi i} \int_{c-i\sigma}^{c+i\sigma} \langle m | \left(zI - i \left(H_S + \widehat{D} \right) \right)^{-1} | n \rangle$$
$$\left((s-z)I + i \left(H_S + \widehat{D} \right) \right)^{-1} P dz,$$

where the path of integration is in the domain of convergence of $(sI - i(H_S + \widehat{D}))^{-1}$, i.e., Re(s) > 0. Therefore, $\lim_{s\to 0}$ should be interpreted as the limit as s goes to zero, from the Right Half Plane. It is important to note that the convolution has poles at s = 0, so $\lim_{s\to 0}$ of s times the convolution in (38) is not trivially zero.

VIII. CONCLUSIONS AND FUTURE WORK

We have shown that information transfer and localization in spin networks can be controlled by shaping the energy land-scape using static potentials. This can be interpreted in terms of feedback control. However, it differs from measurement-based quantum feedback control in that the feedback is model-based and fully coherent. An advantage of this type of control is the relative simplicity, as neither measurements and state estimation nor rapidly modulated dynamic controls are required. Furthermore, optimal feedback controllers are also the most robust, with superoptimal controllers simultaneously achieving perfect state transfer and vanishing sensitivity with respect to unavoidable uncertainties in the system.

In addition to exact-time transfer, additional gains in robustness can be obtained by optimizing the transfer to maximize the fidelity over a time window. This is especially important for practical applications as instantaneous readout requires effectively infinite bandwidth, which is usually unavailable. If the input and output states are identical, extending the time window yields solutions that achieve Anderson localization [4], [24], the closest equivalent to asymptotic closed-loop stability for Hamiltonian quantum networks.

Compared to dynamic control, finding optimal feedback control laws is considerably harder due to the complex optimization landscape. Analysis of the optimality conditions shows that the eigenstructure of the dynamic generators must satisfy certain symmetry conditions. Enforcing these conditions and careful choice of the initial values significantly improve the success rate of local optimization algorithms. Thus, enforcing constraints in this case improves performance of local optimization algorithms by simplifying the optimization landscape. For spin rings in particular, the constraints make them more similar to chains and the timing of the transmission peaks in the corresponding chains give good indications for the shortest possible transfer times in ring-based quantum routers.

From a control point of view, maximizing the transfer fidelity $|\langle \text{out}|U_{\mathbf{D}}(T)|\text{in}\rangle|=1$ is equivalent to canceling the tracking error $||\text{out}\rangle-e^{i\phi}U_{\mathbf{D}}(T)|\text{in}\rangle|$, but the global phase factor means that we must think of the tracking error as an element of the complex projective space \mathbb{CP}^{N-1} . Another difference to its classical counterpart is that our quantum feedback control scheme is not only $|\text{out}\rangle$ -selective, but $|\text{in}\rangle$ -selective as well, while classical controllers are $|\text{out}\rangle$ -selective as the target is specified by the reference signal, but the initial state is an equilibrium state.

There are many open questions for this control paradigm, ranging from the optimization landscape to global optimization algorithms that utilize the specific structure of the problem to find the best control laws. Furthermore, unlike dynamic control, for which explicit conditions for controllability in terms of the Lie algebra of the control operators are known, there are many theoretical questions in terms of attainability of the bounds and speed limits for selective information transfer.

APPENDIX A

PROOF OF FULL SIGNATURE PROPERTY FOR RINGS WITH SYMMETRIC BIASES

The argument of the proof is based on the symmetry of the biases in Eq. (26). To keep the notation simple, we write the eigenequation as $(H - \lambda I)x = 0$. Due to circular nearest-neighbor coupling for rings, it reads

$$x_{\ell-1 \bmod N} + (D_{\ell} - \lambda)x_{\ell \bmod N} + x_{\ell+1 \bmod N} = 0, \quad \forall \ell.$$

We shall sometimes drop mod N to simplify the notation. The key point is to rewrite the components of the eigenequation in symmetric pairs:

$$x_{m+\ell-1} + (D_{m+\ell} - \lambda)x_{m+\ell} + x_{m+\ell+1} = 0,$$

$$x_{n-\ell-1} + (D_{n-\ell} - \lambda)x_{n-\ell} + x_{n-\ell+1} = 0.$$
(39)

Adding the equations and using the symmetry of the biases yields

$$(x_{m+\ell-1} + x_{n-\ell+1}) + (D_{m+\ell} - \lambda)(x_{m+\ell} + x_{n-\ell}) + (x_{m+\ell+1} + x_{n-\ell-1}) = 0.$$
(40)

We must show that the sums of pairs of symmetrically related components vanish. This is achieved by writing the Eqs. (39), (40) for all ℓ 's together with the "boundary conditions" allowing the equation to be solved by backsubstitution. By "boundary conditions," we mean Eq. (40) involving $x_m + x_n = 0$ together with Eq. (39) for some ℓ such that $\{m + \ell - 1, m + \ell, m + \ell + 1\} \cap \{n - \ell - 1, n - \ell, n - \ell + 1\} \neq \emptyset$.

How the two sets intersect and how to set up the corresponding boundary conditions depend on whether |m-n| is even or odd. By symmetry we assume m < n.

Case 1: If n-m is odd, then the recursion on the pairs of Eqs. (39) terminates at ℓ with $(n-\ell)=(m+\ell)+1 \mod N$, and

$$\overline{\ell} = \frac{n - m - 1 \bmod N}{2}.$$

Observe that if N is even the $\operatorname{mod} N$ freedom yields two such ℓ 's, defining two ring edges $(m+\overline{\ell})(n-\overline{\ell})$ in antipodal opposition. To simplify the notation, define $\overline{m}:=m+\overline{\ell}$, $\overline{n}:=n-\overline{\ell}$, and let $X_{\overline{m}-\ell}$ to be the sum of the $\overline{m}-\ell$ component and its twin $\sigma(\overline{m}-\ell)=\overline{n}+\ell$, viz, $X_{\overline{m}-\ell}=x_{\overline{m}-\ell}+x_{\overline{n}+\ell}$. Writing the pair of Eqs. (39) for $\ell=\overline{\ell}$ and adding them in the combined Eq. (40) yields

$$X_{\overline{m}-1} + (D_{\overline{m}} - \lambda + 1)X_{\overline{m}} = 0.$$

Defining the polynomial $p_{\overline{m}-1}(\lambda) := -(D_{\overline{m}} - \lambda + 1)$ yields

$$X_{\overline{m}-1}=p_{\overline{m}-1}(\lambda)X_{\overline{m}}.$$

Next, writing Eqs. (39), (40) for $\ell = \overline{\ell} - 1$ yields

$$X_{\overline{m}-2} + (D_{\overline{m}-1} - \lambda)X_{\overline{m}-1} + X_{\overline{m}} = 0.$$

Writing $X_{\overline{m}-1}$ in its polynomial formulation yields $X_{\overline{m}-2} = p_{\overline{m}-2}(\lambda)X_{\overline{m}}$, where $p_{\overline{m}-2}(\lambda) = ((D_{\overline{m}-1}-\lambda)(D_{\overline{m}}-\lambda+1)-1)$. The general equation should now be obvious:

$$X_{\overline{m}-\ell} = p_{\overline{m}-\ell} X_{\overline{m}}$$

and the recursion on the polynomials is

$$p_{\overline{m}-\ell} = -(D_{\overline{m}-\ell+1} - \lambda)p_{\overline{m}-\ell+1} - 1.$$

Finally, we reach the situation where $X_m = p_m(\lambda)X_{\overline{m}}$. Since $X_m = x_m + x_n = 0$, and if $p_m(\lambda) \neq 0$, we get $X_{\overline{m}} = 0$, from where by backsubstitution $X_{\overline{m}-\ell} = 0$ and the full symmetry is proved.

Case 2: If n-m is even, then as ℓ increases, Eqs. (39), (40) terminate at

$$\widehat{\ell} = \frac{n - m \bmod N}{2}$$

with $\widehat{m} := m + \widehat{\ell} = n - \widehat{\ell} =: \widehat{n}$. Observe that if N is even the mod N freedom yields two such $\widehat{m} = \widehat{n}$ at anti-podal points in the ring. The beginning of the recursion is a bit different from the one of the odd case. We start with

$$x_{\widehat{m}-1} + (D_{\widehat{m}} - \lambda)x_{\widehat{m}} + x_{\widehat{n}+1} = 0$$

and rewrite it as $X_{\widehat{m}-1} + (D_{\widehat{m}} - \lambda)x_{\widehat{m}} = 0$. Defining the polynomial $p_{\widehat{m}-1} = -(D_{\widehat{m}} - \lambda)$ yields

$$X_{\widehat{m}-1} = p_{\widehat{m}-1}(\lambda)x_{\widehat{m}}.$$

From here on the recursion is very much like the one of the odd case:

$$X_{\widehat{m}-\ell} = p_{\widehat{m}-\ell}(\lambda)x_{\widehat{n}}$$

together with the polynomial recursion

$$p_{\widehat{m}-\ell} = (D_{\widehat{m}-\ell+1} - \lambda) p_{\widehat{m}-\ell+1} - 2.$$

As ℓ increases, the recursion terminates as $X_m = p_m(\lambda)x_{\widehat{n}}$. Since $X_m = x_n + x_m = 0$, and if $p_m(\lambda) \neq 0$, we get $x_{\widehat{n}} = 0$ from where by backsubstitution $X_{\widehat{m}-\ell} = 0$ and the theorem is proved.

REFERENCES

- D.A. Awschalom, et al., "Quantum spintronics: Engineering and manipulating atom-like spins in semiconductors," Science, vol. 339, pp. 1174–1179, 2013.
- [2] S. Wolf, et al., "Spintronics: A spin-based electronics vision for the future," Science, vol. 294, pp. 1488–1495, 2001.
- [3] E. Jonckheere, S.G. Schirmer, and F.C. Langbein, "Information transfer fidelity in spin networks and ring-based quantum routers," *Quantum Information Processing*, vol. 14, 2015.
- [4] P.W. Anderson, "Absence of diffusion in certain random lattices," *Physical Review*, vol. 109, pp. 1492–1505, 1958.
- [5] A. Lagendijk, B. van Tiggelen, and D. Wiersma, "Fifty years of Anderson localization," *Physics Today*, vol. 62, pp. 24–28, 2009.
- [6] M. Araki and H. Taguchi, "Two-degree-of-freedom PID controllers," Int. J. Control, Autom. and Systems, vol. 1, pp. 401–411, 2003.
- [7] Y. Xie and A. Alleyne, "Robust two degree-of-freedom control of MIMO system with both model and signal uncertainties," in *Proc. 19th World Congr. Int. Fed. Automatic Control*, 2014, pp. 9313–9320, 2014.
- [8] X. Wang, P. Pemberton-Ross, and S.G. Schirmer, "Symmetry and subspace controllability for spin networks with a single-node control," *IEEE Trans. Autom. Control*, vol. 57, pp. 1945–1956, 2012.
- [9] S.G. Schirmer and P.J. Pemberton-Ross, "Fast high-fidelity information transmission through spin-chain quantum wires," *Phys. Rev. A*, vol. 80, p. 030301, 2009.
- [10] C. Altafini and F. Ticozzi, "Modeling and control of quantum systems: An introduction," *IEEE Trans. Automatic Control*, vol. 57, pp. 1898–1917, 2012.
- [11] S.G. Schirmer, G. Kandasamy, and S.J. Devitt, "Control paradigms for quantum engineering," in *Proc. 3rd Int. Symp. Communications, Control* and Signal Processing (ISCCSP), 2008, pp. 966–971.
- [12] R. van Handel, J.K. Stockton, and H. Mabuchi, "Feedback control of quantum state reduction," *IEEE Trans. Automatic Control*, vol. 50, pp. 768–780, 2005.
- [13] G. Zhang and M.R. James, "Quantum feedback networks and control: A brief survey," *Chinese Sci. Bull.*, vol. 57, pp. 2200–2214, 2012.
- [14] J. S. Glaser, *el al.*, "Training Schrödinger's cat: Quantum optimal control," *European Physical Journal D*, vol. 69, pp. 1–24, 2015.
- [15] X. Wang, and S.G. Schirmer, "Analysis of Lyapunov method for control of quantum states," *IEEE Trans. Automatic Control*, vol. 55, p. 2259– 2270, 2010.
- [16] C. Altafini, "Feedback stabilization of isospectral control systems on complex flag manifolds: Application to quantum ensembles," *IEEE Trans. Automatic Control*, vol. 52, pp. 2019–2028, 2007.
- [17] F.F. Floether, P. de Fouquieres, and S.G. Schirmer, "Robust quantum gates for open systems via optimal control: Markovian versus non-Markovian dynamics," New J. Physics, vol. 14, pp. 1–26, 2012.
- [18] S.G. Schirmer and P. de Fouquieres, "Efficient algorithms for optimal control of quantum dynamics: The Krotov method unencumbered," *New J. Physics*, vol. 13, p. 073029, 2011.
- [19] F.C. Langbein, S.G. Schirmer, and E. Jonckheere, "Time optimal information transfer in spintronics networks," in *Proc. IEEE Conf. Decision and Control*, 2015, pp. 6454–6459.
- [20] F.C. Langbein, S.G. Schirmer, and E. Jonckheere, "Static bias controllers for XX spin-1/2 rings," figshare, https://dx.doi.org/10.6084/m9.figshare. 3485240.v1, 2016.
- [21] I.M. Horowitz, Synthesis of Feedback Systems. Academic Press, 1963.
- [22] E. Gluskin and S. Miller, "On the recovery of the time average of continuous and discrete time functions from their Laplace and ztransform," Int. J. Circuit Theory and Applications, vol. 41, pp. 988–997, 2013.
- [23] E. Gluskin and J. Walraevens, "On two generalisations of the final value theorem: Scientific relevance, first applications, and physical foundations," *Int. J. Systems Science*, vol. 42, pp. 2045–2055, 2011.
- [24] D. Hundertmark, "A short introduction to Anderson localization," in Proc. LMS Meeting on Analysis and Stochastics of Growth Processes and Interface Models, 2008, pp. 194–218,

- [25] H.M. Wiseman and G.J. Milburn, Quantum Measurement and Control, Cambridge University Press, Cambridge, 2010
- [26] D. Dong and I. R.Petersen, Quantum control theory and applications: a survey, IET Control Theory & Applications, The Institution of Engineering and Technology, volume 4, number 12, pp. 2651–2671, 2010.
- [27] S. Cong, Control of quantum systems: Theory and methods, John Wiley & Sons, Hoboken, NJ, 2014.
- [28] F. Albertini and D. D'Alessandro, Notions of controllability for bilinear multilevel quantum systems, IEEE Transactions on Automatic Control, Vol. 48, No. 8, pp. 1399–1403, 2003.
- [29] R. Luesink and H. Nijmeijer, "On the stabilization of bilinear systems via constant feedback," *Linear Algebra and Its Applications*, Vol. 122/123/124, pp. 457-474, 1989.



Sophie G. Schirmer is an Associate Professor in Physics at Swansea University, Wales, UK. Previously, she held positions as Advanced Research Fellow of the UK Engineering and Physical Sciences Research Council (EPSRC) at the University of Cambridge, Visiting Professor at Kuopio University, Finland, as well as research positions at the Open University and the University of Oregon. Her research interests include nano-science at the quantum edge and quantum engineering, especially modeling, control and characterization of quantum systems.



Edmond A. Jonckheere received his "Electrical Engineer" degree from the University of Louvain, Belgium, in 1973, the Dr.-Eng. degree in Aerospace Engineering from the Universit Paul Sabatier, Toulouse, France, in 1975, and the Ph.D. degree in Electrical Engineering from the University of Southern California, Los Angeles, in 1978. From 1973 to 1975, he was a Research Fellow of the European Space Agency. From 1975 to 1978 he was a Teaching Assistant, Research Associate with the Department of Electri-

cal Engineering-Systems of the University of Southern California. In 1979, he was with the Philips Research Laboratory, Brussels, Belgium. In 1980, he returned to the University of Southern California, where he is currently a (full) Professor of Electrical Engineering and Mathematics, a member of the Center for Applied Mathematical Sciences (CAMS) and a member of the Center for Quantum Information Science and Technology (CQUIST). Dr. Jonckheere has had short term visiting appointments with the Max-Planck-Institute, Göttingen, Germany, the Australian National University, Canberra, Australia, the University of Namur, Namur, Belgium, Cardiff University, Wales, UK, and Swansea University, Wales, UK. He has had consulting affiliations with Memorial Medical Center of Long Beach, Lockheed-Martin, the Aerospace Corporation, and Honeywell. Dr. Jonckheere is a Fellow of the Institute of Electrical and Electronics Engineers (IEEE) for "Contribution to the spectral theory of linear-quadratic and H-Infinity problems." He was elected Life Fellow in 2016. His current research interests include conventional versus quantum control, adiabatic quantum computations, wireless networking, and the power grid.



Frank C. Langbein received his Mathematics degree from Stuttgart University, Germany, in 1998 and a PhD on "Beautification of Reverse Engineered Geometric Models" from Cardiff University, Wales, UK, in 2003. He is currently a lecturer at the School of Computer Science and Informatics, Cardiff University where he is a member of the Visual Computing research group and leads the Quantum Technologies and Engineering (QuTeE) research priority area. He is also a member of the South West Quantum Technologies Group and lead

the research programme on vision-based geometric modelling and the interface with science at the One Wales Research Institute for Visual Computing (RIVIC). His research interests include modeling, simulation, control and machine learning applied to quantum technologies, geometric modeling, computer graphics, computer vision and healthcare problems. He is a member of the Institute of Electrical and Electronics Engineers (IEEE), the American Mathematical Society (AMS) and the Science Alliance Cymru.